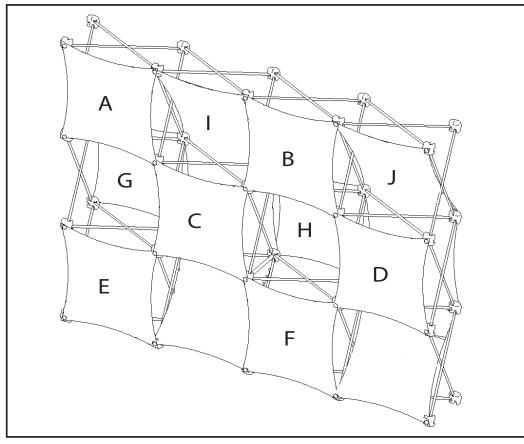
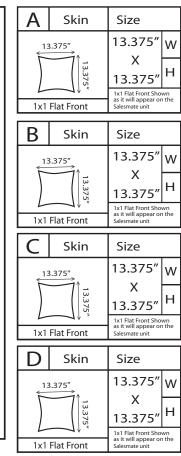


XPR SM ES 4x3 B





Ε	Skin	Size	
_13	3.375″	13.375″	W
7	— 1↑	X	Н
)	13.375	13.375″	Н
		1x1 Flat Front Shown as it will appear on the Salesmate unit	
1x1 Flat Front			

G	Skin	Size	
13 €	3.375″	13.375"	w
1	13.375	X	Н
L	75"	13.375" 1x1 Flat Front Sho	
1x1 Flat Front		as it will appear on the Salesmate unit	

_13.375″		13.375"	W
	X		
)	13.375	13.375"	Н
	<u></u>	1x1 Flat Front Sho as it will appear or	
1x1 F	lat Front	Salesmate unit	ruic
		1	
\mid H \mid	Skin	Size	
13.	375″	13.375"	W
F	⇒ ↑ .	X	_
۱ ۱	13.3	12 275"	ш

Size

1x1 Flat Front Shown as it will appear on the Salesmate unit

Skin

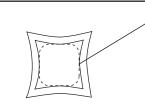
1x1 Flat Front

F

	Skin	Size	
13.375" ← W →		13.375" X	w
	43.375″ —h	43.375"	Н
	5,"	1x3 Double Thread Shown as it will appear on the Salesmate unit	
1X3 Double Thread			

J	Skin	Size	
	3.375″ W→	13.375" X	w
	43.375′ —h	43.375"	Н
	5,"	1x3 Double Thread Shown as it will appear on the Salesmate unit	
1X3 Double Thread			


It is recommended that all text and borders be 2" from the finish size




Focus Area Key

focus area is always 3"-5" inside edge of all four sides on all skin styles and sizes


©2004/Patent Pending










































1X3 Double Thread 13.375" x 43.375" (SalesMateTemplate at full size)





1X3 Double Thread 13.375" x 43.375" (SalesMateTemplate at full size)



NOTE: ALL SET UP INSTRUCTIONS APPLY TO THE 4X3 US SKIN SIZES AS WELL



• File Setup •

FOR GENERAL FILE SETUP CONSULT THE FULL FILE PREP GUIDELINE AT: http://xpressions-snap.com/guidelines.htm

For all XSnap skins we require 1.5" of bleed OVERALL (.75" on all sides). If bleed is not provided to us we will do our best to add/clone your artwork when applicable. If not, we will need to bleed out your image to ensure we have enough for print/finishing. See example below:

Artwork provided w/out bleed



Image bled out for print size



Finished Size



X-Factor •

Due to the nature of the Xpressions® Salesmate™ graphics, we recommend keeping all artwork elements you do not want severely distorted (ie text, logos, or faces) 3-5" in on all sides, however due to the small size of the Salesmate™ skins this leaves little room for design. We find that 1.5" in on all sides creates an acceptable amount of stretch while still allowing plenty of space for your design.

EXAMPLES OF STRETCH AT DIFFERENT SIZES SHOWN BELOW:

